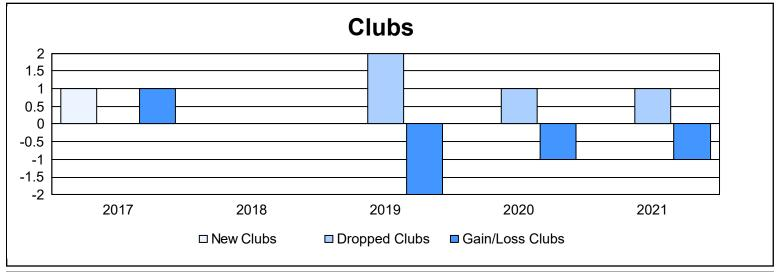
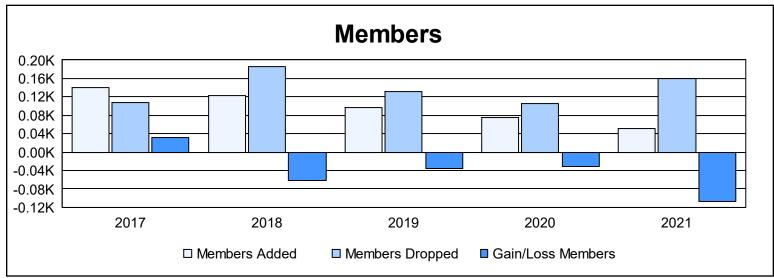
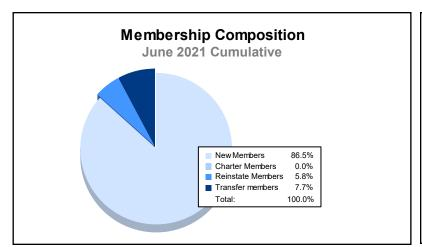
District 33 A

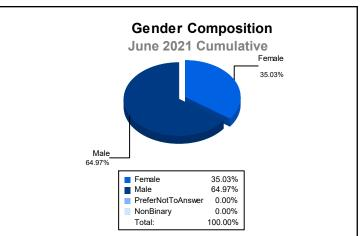
As of June 2021 Cumulative

Year	New Clubs	Dropped Clubs	Gain/ Loss Clubs	New Members	Charter Members	Reinstate Members	Transfer Members	Total Member Added	Total Members Dropped	Gain/ Loss Members
2016-2017	1	0	1	113	24	1	2	140	108	32
2017-2018	0	0	0	113	0	6	4	123	185	-62
2018-2019	0	2	-2	87	1	5	3	96	131	-35
2019-2020	0	1	-1	72	0	1	2	75	106	-31
2020-2021	0	1	-1	45	0	3	4	52	159	-107
Average	0	1	-1	86	5	3	3	97	138	-41









MBR0065 Page 2 of 2 11/15/2021 2:32:05AM